# Creating Seamless Mobility: A Perspective on How Partnership Programs Can Shape the Future of Transfer

AACRAO Transfer Conference February 1, 2011

Eric Merten – Iowa State University Office of Admissions

Mary Darrow – Iowa State University College of Engineering

### **Overview**

- Transfer students
- Iowa State University/Iowa Community Colleges
- Admissions Partnership Program (APP)
- Engineering Admissions Partnership Program (E-APP)
- Program assessment

### **Transfer Students**



**IOWA STATE UNIVERSITY** 

### **Transfer Students**

- Nearly 60% of all students are transfers, and nearly 75% of all who graduate each year have some transfer credit. (Adelman, 2006, 2008)
- Approximately 5 million new entering community college students plan to transfer to earn a bachelor's degree each year. (Provasnik & Planty, 2008)
- Almost 20% of new entering four-year college students are transfer students. (Berkner & Choy, 2008)

### **Academic and Social Concerns**

- Acceptance of credits
- Meeting major prerequisites of a four-year college or university degree program
- Academic support

- Financial and work concerns
- Class size
- Campus familiarity
- Social acceptance
- Individual attention


### **Transfer Shock**

The term often associated with a temporary decline in GPA performance after transferring from a community college to a four year college or university.

Source: Hills, J. R. Transfer shock: The academic performance of the junior college transfer. *Journal of Experimental Education*, 1965.

## **Community College Alumni**

Tom Hanks

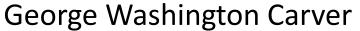


**Clint Eastwood** 




## **Community College Alumni**

Mark Hamill







# **Iowa State University Iowa Community Colleges**



### **Iowa Community Colleges**

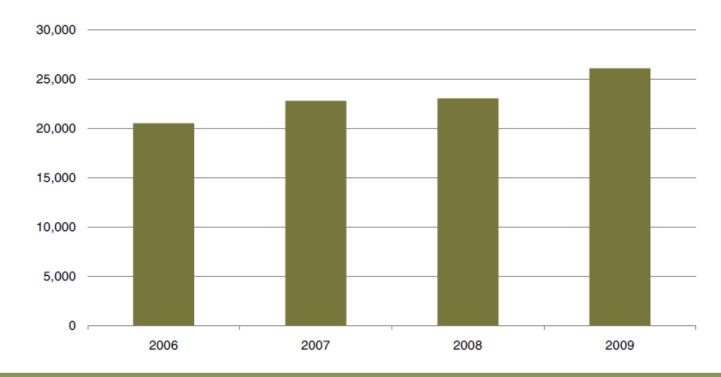


### **Enrollment Comparison 2000-2010**

**Iowa Regents & Community Colleges** 

	lowa CC's	Regents
Fall 2010	106,597	72,708
Fall 2009	100,736	71,353
Fall 2008	88,104	70,325
Fall 2007	87,072	69,178
Fall 2006	84,961	67,701
Fall 2005	82,499	67,896
Fall 2004	81,803	68,949
Fall 2003	78,292	70,566
Fall 2002	73,805	71,521
Fall 2001	68,581	70,661
Fall 2000	65,836	68,930

## **High School Enrollment Trends**

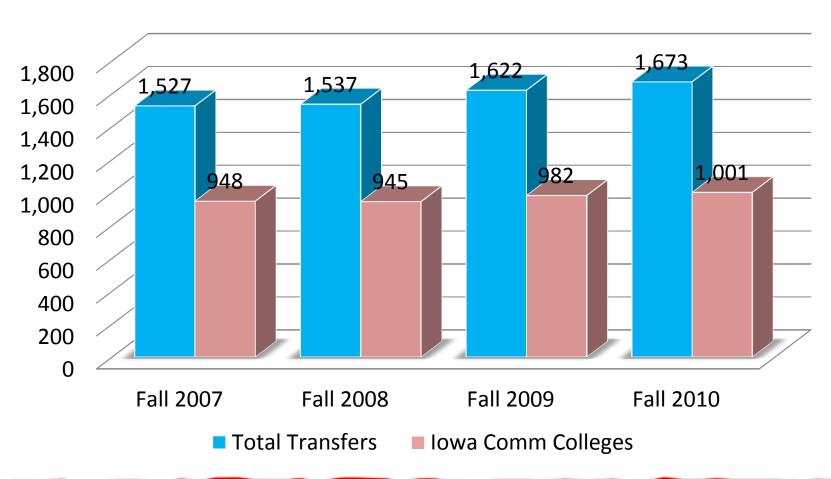


High school enrollment increased to 26,111 students. This fall, 25.9% of enrollment were composed of jointly enrolled students—down since last year.

Source: Iowa Department of Education, Community Colleges & Workforce Preparation, Iowa Community College Performance Indicators, July 2008

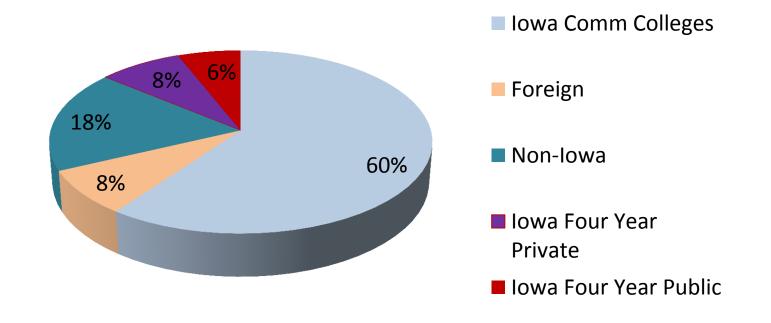
### **Iowa State University**

#### **New Transfer Student Matriculation**



### 1,673 New Transfer Student Enrollment

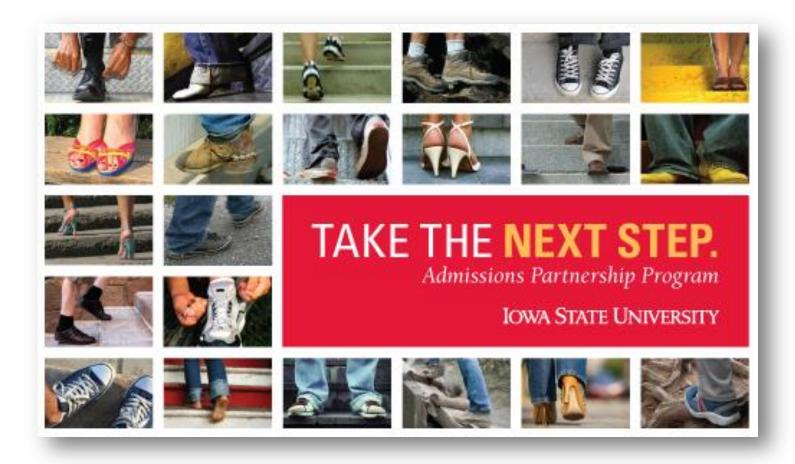
#### Fall 2010



### Partnerships can make a difference!



### **Admissions Partnership Program**



### **APP History**

- •First signing Spring 2006
- •First student accepted Summer 2006
- •Over100 students accepted Fall 2006
- •First APP Day Fall 2006
- •First APP Advisers' Forum Spring 2007
- •Over 50 APP students transferred to Iowa State Fall 2007
- •First APP students matriculated to Iowa State Spring 2007
- •Signed agreements with all 15 IA community colleges Spring 2008
- •Engineering APP (E-APP) developed 2008



### **APP "Touch Point" Strategies**

- Academic Advising from Iowa State
- Transfer Credit Evaluation each term
- •Degree audit for intended Iowa State major
- •Regular community college visits by lowa State admissions
- Student ID Card (ISUCard)
- •lowa State e-mail account
- Iowa State academic and social resources
- •Iowa State housing
- Athletic and cultural events



### **Program Participation**

Since fall 2006, 1,289 students have participated in APP

### Of the 1,289 students:

- 511 students have matriculated
- 60.3 % (777) male
- 39.7% (512) female
- 17.5% (222) minority students

#### As of fall 2010:

- 465 active APP participants
- 40 living in Iowa State residence halls

### **Program Assessment**

Purpose of assessment: To study the impact of APP on transfer students and to determine program effectiveness.

- Relationship to academic performance
- Relationship to retention
- Reduction of transfer shock
- No reduction of CC students transferring having earned an AA or AS degree

# Comparison of APP and Non-APP Transfer Students First Semester GPA

- Fall 2007: 59 APP students (2.35) compared to 889 non-APP IA CC students (2.45)
- Fall 2008: 79 APP students (2.52) compared to 866 non-APP IA CC students (2.40)
- Fall 2009: 136 APP students (2.49) compared to 846 non-APP IA CC students (2.30)
- Fall 2010: 137 APP students (2.50) compared to 864 non-APP IA CC students (2.33)

# Comparison of APP and Non-APP Transfer Students One Year Cumulative GPA

- Fall 2007: 59 APP students (2.45) compared to 889 non-APP IA CC students (2.48)
- Fall 2008: 79 APP students (2.63) compared to 866 non-APP IA CC students (2.49)
- Fall 2009: 136 APP students (2.58) compared to 846 non-APP IA CC students (2.40)

# Comparison of APP and Non-APP Transfer Students First Year Retention Rate

- Fall 2007: 59 APP students (88%) compared to 889 non-APP IA CC students (77%)
- Fall 2008: 79 APP students (85%) compared to 866 non-APP IA CC students (79%)
- Fall 2009: 136 APP students (92%) compared to 846 non-APP IA CC students (79%)

### How can APP serve prospective students better?

I think you are doing a great job now, but APP could have an easier application process.

I think APP could be promoted better. A lot of my friends are not aware of the program.

You need to offer more APP Days every semester. I was unable to attend the one in the fall because of my busy class schedule.







# **Engineering APP Learning Community: Get Connected** *Early and Often!*



Mary E. Darrow – Transfer Coordinator, NSF STEP Project Manager, Iowa State University College of Engineering



### **E-APP History**

- APP Development
- Established Learning Community Program at lowa State
- NSF STEM Talent Expansion Program (STEP)





# Why E-APP Learning Community? Student Voices...

- "Consult with an advisor from ISU before signing up for classes at the community college."
- "I would recommend that students check with ISU frequently and ask an ISU advisor for the classes that would transfer while they are still taking classes at their community college."
- "Talk to an ISU advisor in the department you would like to transfer into, they know the score."





## Why E-APP Learning Community?

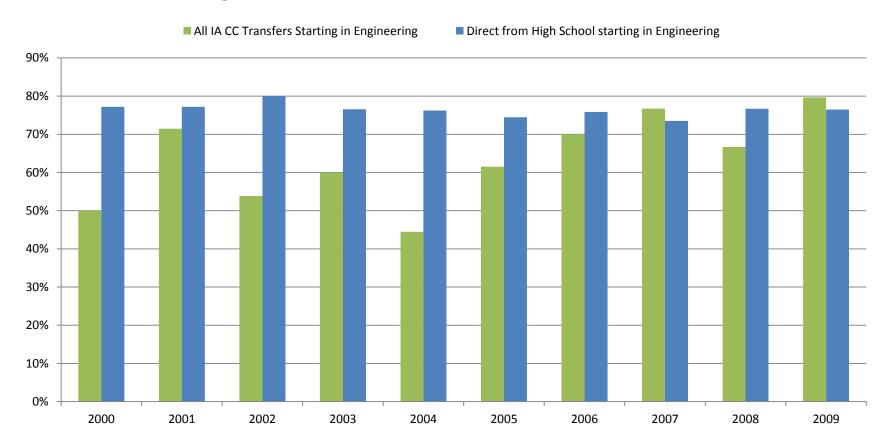
- Early academic advising is needed in engineering.
- Early engagement may decrease "Transfer Shock"
- Retention rates of transfer students in engineering are significantly lower than with DFHS students.
- Retention rates for Iowa Community College (IA CC) transfer students that participate in a Learning
   Community are comparable to students entering directly from high school (DFHS) that participate in a Learning Community.
- The percent of IA CC transfer students (in engineering) that participate in a Leaning Community is increasing, but is still relatively low.







# **Learning Community Retention Rates in Engineering Ten Year Averages**









### **Communicate First Things First...**

"What, then, are students' main concerns regarding transfer? Overwhelmingly, they center on academic ability and college costs."

Steven J. Handel National Director Community College Initiatives College Board

Source: Handel, S.H., Second Chance, Not Second Class: A Blueprint for Community College Transfer. Change, September/October 2007





### **Engineering APP (E-APP) "Touch Point" Strategies**

- EGR100
- Iowa State Advising
- Transfer Planning
- Access to Engineering Career Management System
- Peer Mentor Program
- EAPP Newsletter
- Professional E-Network Site (Groupsite)
- Engineering Career Fair
- Connections with WiSE
- VEISHEA Event
- Connections with Student Orgs.
- Undergraduate Research Experiences
- Scholarships







### **Our Peer Mentor Team**











Virtual Peer

Mentor

Program









# IOWA STATE UNIVERSITY

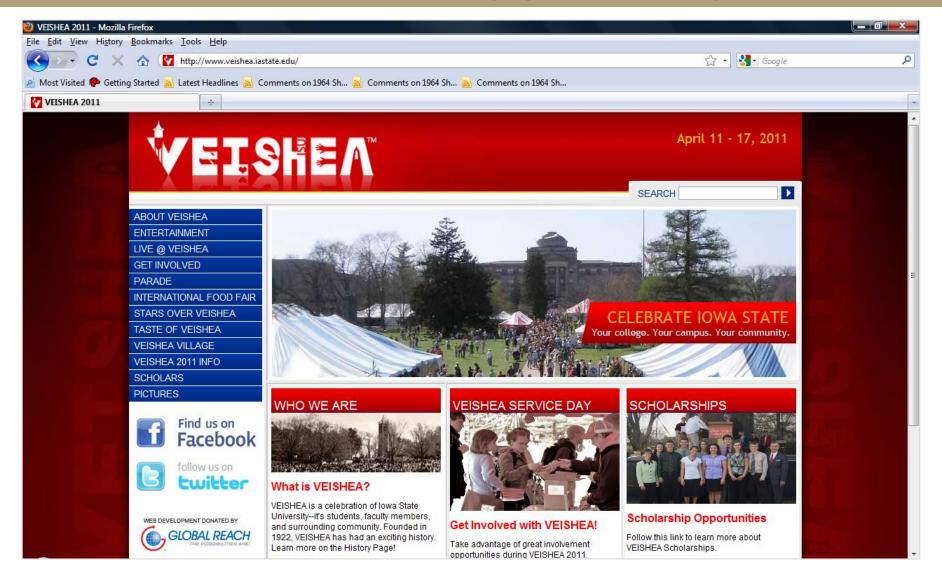




#### National Science Foundation

STEM Talent Expansion Program (STEP)

### STEM Student Enrollment and Engagement through Connections





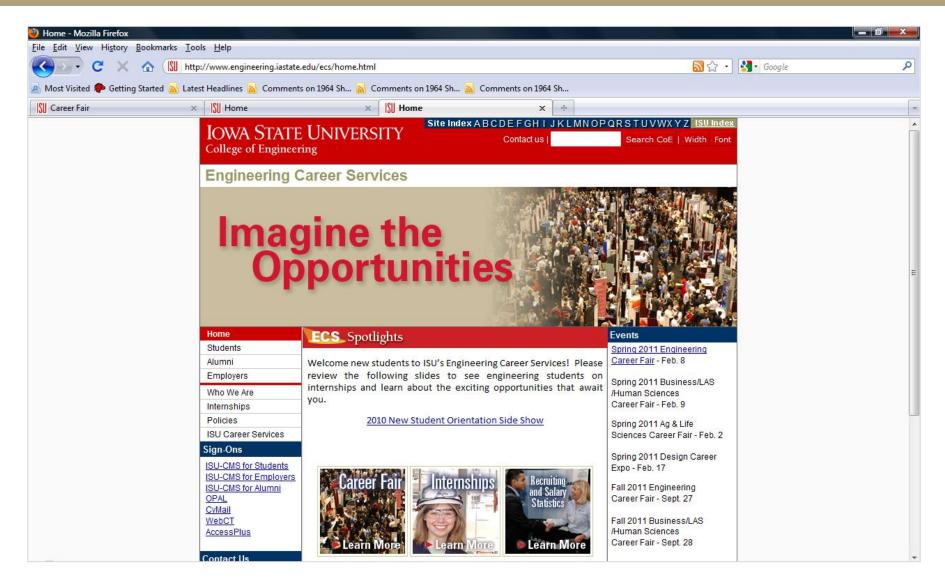




#### National Science Foundation

STEM Talent Expansion Program (STEP)

### STEM Student Enrollment and Engagement through Connections





### **Student Learning Outcomes**

E-APP Students will:

- Enter Iowa State with a transfer plan and connections which will assist them in their transition to Iowa State.
- Connect with Transfer peer mentors, ambassadors, and role models will through multiple points of engagement ("touch points").
- Transition into departmental learning communities and/or other cohort programs within the college upon transfer.
- Have higher engagement, retention, and graduation rates than non-E-APP students.



### **E-APP Assessment Plan**

- Track engagement or "touch points"
- Electronic Professional Network
- Analytic data
- Transfer Survey
- Track enrollment, engagement, retention and graduation rates







### **Student Testimonials**

"The on-line group was a good way to keep up with lowa State events that were relevant to me."

Andrew Owens Sophomore E-APP Aerospace Engineering from Iowa Central Community College

"E-APP helped me get ready for Iowa State by getting an ISU adviser, student ID card, and knowing that all my classes were going to transfer."

Mitchel Steffes
Junior E-APP Agricultural and Biosystems Engineering
from Des Moines Area Community College



### References

- Hills, J. R. (1965). Transfer shock: The academic performance of the junior college transfer. *Journal of Experimental Education*, 33, 201-216.
- Laanan, F. S., Rover, D. T., Bruning, M., Mickelson, S., Shelley, M., & Darrow, M. (2010, July). SEEC engineering transfer student profile (SEEC Data Brief No. 1). Retrieved from http://www.eng.iastate.edu/seec/reports/SEEC\_Transfer\_Profile\_7\_12\_10.pdf
- Handel, S.H., Second Chance, Not Second Class: A Blueprint for Community College Transfer. Change, September/October 2007, pp.38-45.
- Adelman, C. (2006). The Toolbox Revisited: Paths to Degree Completion From High School Through College. Washington, DC: U.S. Department of Education.
- Adelman, C. (2008). Turning nomads into transfers. Washington, DC: American Association of Collegiate Registrars and Admissions Officers. PPT presentation retrieved July 19, 2008 from <a href="http://www.aacrao.org/transfer/Cliff">http://www.aacrao.org/transfer/Cliff</a> Adelman.pdf